7.2 Red Black Trees

Definition 1

A red black tree is a balanced binary search tree in which each internal node has two children. Each internal node has a color, such that

- 1. The root is black.
- 2. All leaf nodes are black.
- 3. For each node, all paths to descendant leaves contain the same number of black nodes.
- 4. If a node is red then both its children are black.

The null-pointers in a binary search tree are replaced by pointers to special null-vertices, that do not carry any object-data



137

7.2 Red Black Trees

Lemma 2

A red-black tree with n internal nodes has height at most $\mathcal{O}(\log n)$.

Definition 3

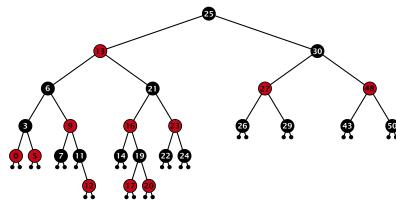
The black height bh(v) of a node v in a red black tree is the number of black nodes on a path from v to a leaf vertex (not counting v).

We first show:

Lemma 4

A sub-tree of black height bh(v) in a red black tree contains at least $2^{bh(v)} - 1$ internal vertices.

Red Black Trees: Example



Marald Räcke

7.2 Red Black Trees

136

7.2 Red Black Trees

Proof of Lemma 4.

Induction on the height of v.

base case (height(v) = 0)

- If height(v) (maximum distance btw. v and a node in the sub-tree rooted at v) is 0 then v is a leaf.
- ▶ The black height of v is 0.
- ▶ The sub-tree rooted at v contains $0 = 2^{bh(v)} 1$ inner vertices.

7.2 Red Black Trees

Proof (cont.)

induction step

- ▶ Supose v is a node with height(v) > 0.
- v has two children with strictly smaller height.
- ► These children (c_1 , c_2) either have $bh(c_i) = bh(v)$ or $bh(c_i) = bh(v) 1$.
- ▶ By induction hypothesis both sub-trees contain at least $2^{\text{bh}(v)-1}-1$ internal vertices.
- ▶ Then T_v contains at least $2(2^{\mathrm{bh}(v)-1}-1)+1 \ge 2^{\mathrm{bh}(v)}-1$ vertices.



7.2 Red Black Trees

139

7.2 Red Black Trees

Definition 1

A red black tree is a balanced binary search tree in which each internal node has two children. Each internal node has a color, such that

- 1. The root is black.
- 2. All leaf nodes are black.
- **3.** For each node, all paths to descendant leaves contain the same number of black nodes.
- 4. If a node is red then both its children are black.

The null-pointers in a binary search tree are replaced by pointers to special null-vertices, that do not carry any object-data.

7.2 Red Black Trees

Proof of Lemma 2.

Let h denote the height of the red-black tree, and let P denote a path from the root to the furthest leaf.

At least half of the node on P must be black, since a red node must be followed by a black node.

Hence, the black height of the root is at least h/2.

The tree contains at least $2^{h/2}-1$ internal vertices. Hence, $2^{h/2}-1 \le n$.

Hence,
$$h \le 2\log(n+1) = \mathcal{O}(\log n)$$
.



7.2 Red Black Trees

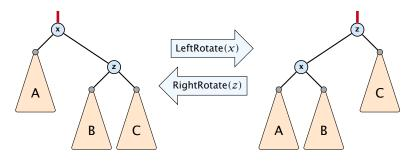
140

7.2 Red Black Trees

We need to adapt the insert and delete operations so that the red black properties are maintained.

Rotations

The properties will be maintained through rotations:



© Harald Räcke

7.2 Red Black Trees

143

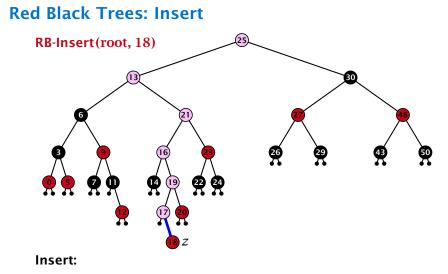
145

Red Black Trees: Insert

Invariant of the fix-up algorithm:

- z is a red node
- ▶ the black-height property is fulfilled at every node
- the only violation of red-black properties occurs at z and parent[z]
 - either both of them are red (most important case)
 - or the parent does not exist (violation since root must be black)

If z has a parent but no grand-parent we could simply color the parent/root black; however this case never happens.



- first make a normal insert into a binary search tree
- then fix red-black properties



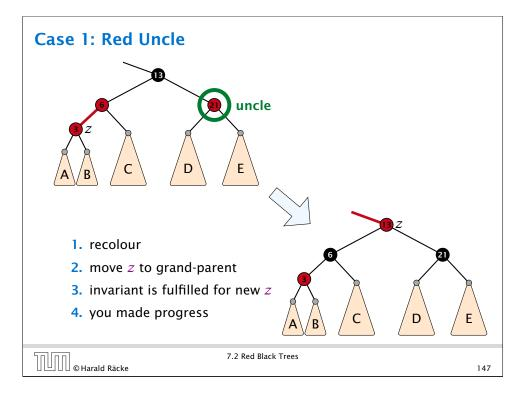
7.2 Red Black Trees

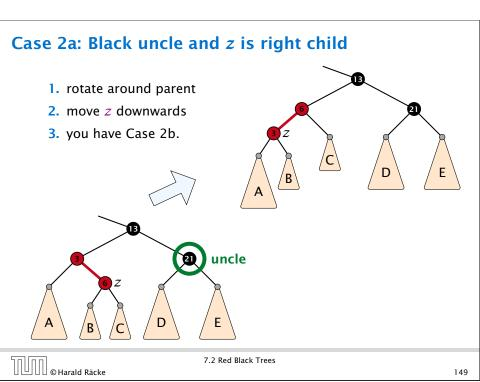
144

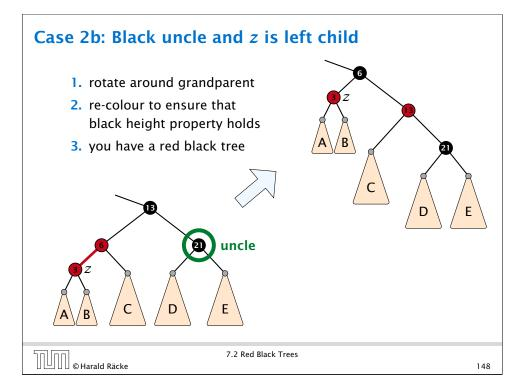
Red Black Trees: Insert

```
Algorithm 10 InsertFix(z)
1: while parent[z] \neq null and col[parent[z]] = red do
        if parent[z] = left[gp[z]] then z in left subtree of grandparent
             uncle \leftarrow right[grandparent[z]]
3:
             if col[uncle] = red then
4:
                                                            Case 1: uncle red
                  col[p[z]] \leftarrow black; col[u] \leftarrow black;
5:
                  col[gp[z]] \leftarrow red; z \leftarrow grandparent[z];
6:
             else
                                                          Case 2: uncle black
                  if z = right[parent[z]] then
 8:
                                                             2a: z right child
                      z \leftarrow p[z]; LeftRotate(z);
9:
                  col[p[z]] \leftarrow black; col[gp[z]] \leftarrow red; 2b: z left child
10:
                  RightRotate(gp[z]);
11:
        else same as then-clause but right and left exchanged
13: col(root[T]) \leftarrow black;
```

146







Red Black Trees: Insert

Running time:

- Only Case 1 may repeat; but only h/2 many steps, where his the height of the tree.
- Case 2a → Case 2b → red-black tree
- Case 2b → red-black tree

Performing Case 1 at most $O(\log n)$ times and every other case at most once, we get a red-black tree. Hence $O(\log n)$ re-colorings and at most 2 rotations.

Red Black Trees: Delete

First do a standard delete.

If the spliced out node x was red everything is fine.

If it was black there may be the following problems.

- ▶ Parent and child of *x* were red; two adjacent red vertices.
- ▶ If you delete the root, the root may now be red.
- ▶ Every path from an ancestor of *x* to a descendant leaf of *x* changes the number of black nodes. Black height property might be violated.



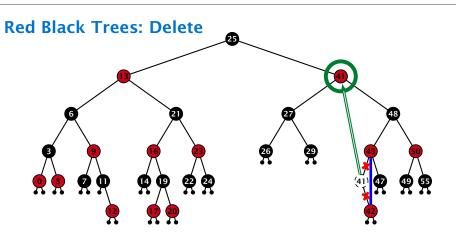
7.2 Red Black Trees

151

Red Black Trees: Delete

Delete:

- deleting black node messes up black-height property
- ▶ if *z* is red, we can simply color it black and everything is fine
- ▶ the problem is if *z* is black (e.g. a dummy-leaf); we call a fix-up procedure to fix the problem.



Case 3:

Element has two children

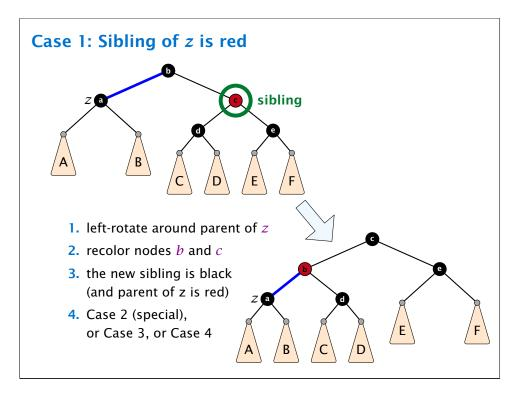
- do normal delete
- when replacing content by content of successor, don't change color of node

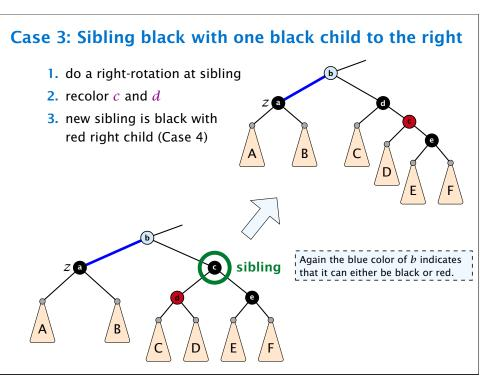
Red Black Trees: Delete

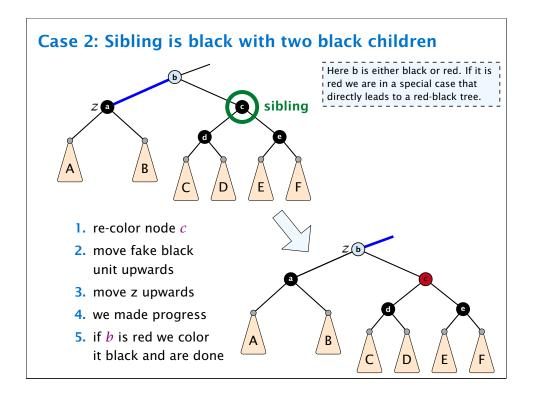
Invariant of the fix-up algorithm

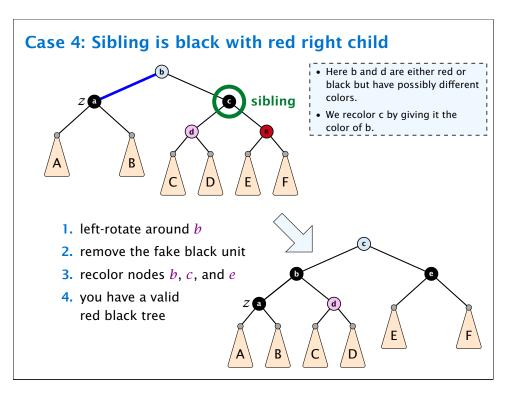
- ▶ the node *z* is black
- if we "assign" a fake black unit to the edge from z to its parent then the black-height property is fulfilled

Goal: make rotations in such a way that you at some point can remove the fake black unit from the edge.









Running time:

- ▶ only Case 2 can repeat; but only *h* many steps, where *h* is the height of the tree
- ► Case 1 → Case 2 (special) → red black tree
 - Case 1 \rightarrow Case 3 \rightarrow Case 4 \rightarrow red black tree
 - Case 1 → Case 4 → red black tree
- ► Case 3 → Case 4 → red black tree
- Case 4 → red black tree

Performing Case 2 at most $O(\log n)$ times and every other step at most once, we get a red black tree. Hence, $O(\log n)$ re-colorings and at most 3 rotations.



7.2 Red Black Trees

159

Red-Black Trees

Bibliography

[CLRS90] Thomas H. Cormen, Charles E. Leiserson, Ron L. Rivest, Clifford Stein: Introduction to Algorithms (3rd ed.), MIT Press and McGraw-Hill, 2009

Red black trees are covered in detail in Chapter 13 of [CLRS90].

© Harald Räcke

7.2 Red Black Trees

160